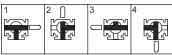


The high quality investment casting gives this 3-way valve durability. Available for mixing and diverting services (L or T port), it provides for operation where two valves were previously necessary. The ISO 5211 actuator mounting pad allows for easy automation; pneumatic or electric. RTFE seats are standard but others are available upon request. Call us for details.

Flow Patterns for L-Port

1	2	3 N	4

Flow Patterns for T-Port



VALVE SIZE	"T"	"L"			
1/4"	7	5			
3/8"	7	5			
1/2"	10	5			
3/4"	27	10			
1"	48	24			
1-1/4"	70	36			
1-1/2"	98	55			
2"	198	80			

VALVE SIZE VALVE CV VALVE CV

Easy to Automate!See automated data sheets for pre-sized assemblies







CONTROLS

Series 38 3-Way Ball Valve Threaded

Sizes 1/4" – 2"

Available in 316SS

Threaded ends only

Reduced port design

"L" or "T" port option

Blowout proof stem

ISO5211 actuator mounting pad

Locking handle standard

4 seat design

HOW TO ORDER MANUAL VALVES SAMPLE PART

SAIVIFLL FAILT #



See part number matrix for itemized options

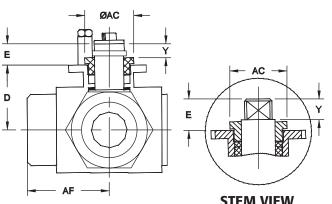


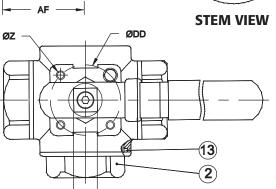
Triac Division 11363 Deerfield Rd. Cincinnati, Ohio 45242

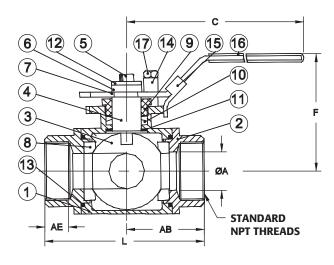
PHONE (513) 247-5465 FAX (513) 247-5462 e-mail: sales@a-tcontrols.com www.a-tcontrols.com

Three-Way Threaded Ball Valve **Reduced Port, L or T Option**

1000 psi WOG 1/4" to 2"







Pressure vs. Temperature Chart for Valve 1/4" to 2" 1100 76 1000 69 900 62 800 55 PRESSURE IN PSIG 700 ESSURE IN BARS 48 600 500 RIFE 400 28 300 21 200 14 100 7 0 -30 0 100 200 300 400 500 (-34) (-18) (38) (93) (149) (204) (260) TEMPERATURE IN °F (°C)

Break Away Torque for RTFE Seats								
SIZE	IN-LBS.							
1/4"	65							
3/8"	65							
1/2"	90							
3/4"	118							
1"	200							
1-1/4"	315							
1-1/2"	440							
2"	528							

MATERIALS LIST

NO.	PART NAME	MATERIAL	QTY.
1	Body	CF8M	1
2	End Cap	CF8M	3
3	Ball	SS316	1
4	Stem	SS316	1
5	Stem Nut	SS304	1
6	Stem Spacer	SS304	1
7	Handle	SS304	1
8	Seat	RTFE	4
9	Gland Nut	SS304	1
10	Stem Packing	PTFE	2
11	Thrust Washer	RTFE	1
12	Stem Disc	SS304	1
13	Joint Gasket	PTFE	3
14	Spacer	SS304	1
15	Locking Device	SS304	1
16	Handle Sleeve	Vinyl	1
17	Stop Bolt	SS304	1

DIMENSION (IN)

SIZE	Α	В	С	D	Е	F	L	Υ	Ζ	AB	AC	AE	AF	DD	ISO5211	(LBS)
1/4"	0.43	0.354	5.25	1.06	0.42	2.46	2.67	0.24	M5	1.34	0.75	0.61	1.40	1.654	F04	1.3
3/8"	0.43	0.354	5.25	1.06	0.42	2.46	2.67	0.24	M5	1.34	0.75	0.61	1.40	1.654	F04	1.3
1/2"	0.50	0.354	5.25	1.20	0.42	2.59	2.95	0.24	M5	1.48	0.75	0.68	1.47	1.654	F04	1.5
3/4"	0.63	0.433	7.03	1.45	0.55	3.34	3.39	0.24	M6	1.69	1.02	0.76	1.76	1.969	F05	2.4
1"	0.79	0.433	7.03	1.60	0.78	3.49	4.06	0.30	M6	2.03	1.02	0.85	2.02	1.969	F05	3.9
1-1/4'	0.98	0.433	8.26	1.85	0.92	3.30	4.53	0.30	M6	2.26	1.02	0.93	2.27	1.969	F05	5.3
1-1/2'	1.26	0.433	8.19	2.14	0.92	4.07	4.92	0.34	M8	2.46	1.02	0.92	2.47	2.756	F07	7.5
2"	1.50	0.551	9.05	2.48	1.00	4.39	5.75	0.34	M8	2.87	1.18	1.00	2.94	2.756	F07	12.0